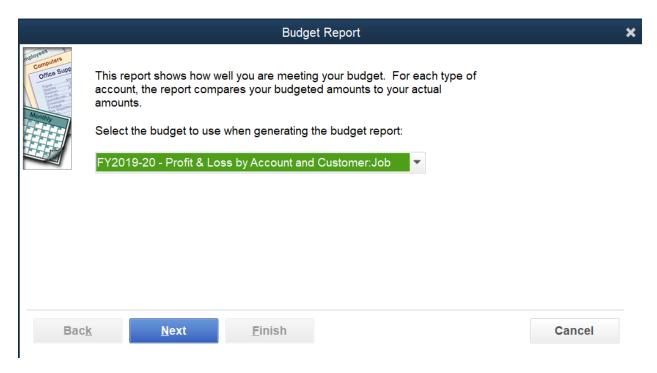
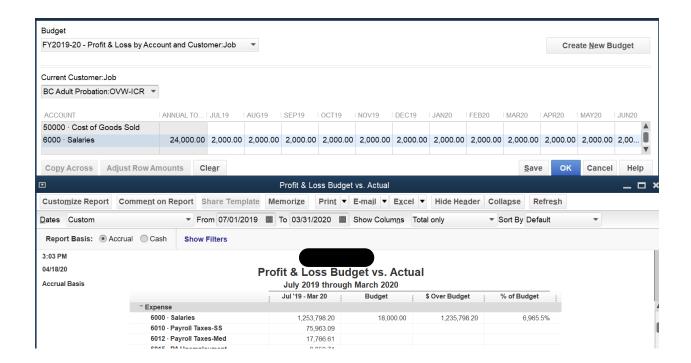


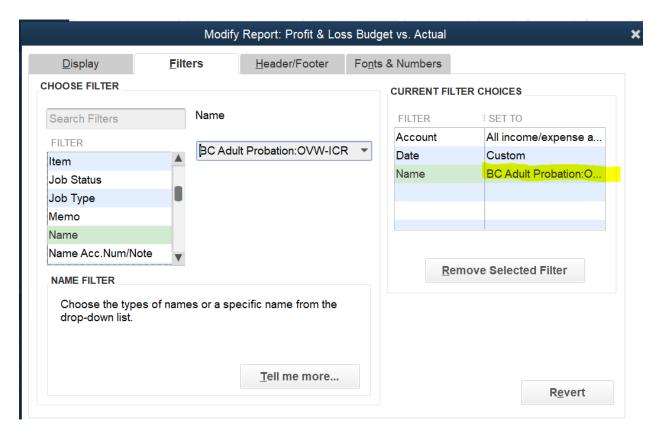
Reports, Budgets & Forecasts, Budget vs. Actual



Below shows the budget and the report that was displayed.



Now I modify the report to only show the budget to actual for the Job. I only created a budget for one Job as a test.



See how the budget amount has disappeared even though there is a budget for this time period, for this job.

Profit & Loss Budget vs. Actual

July 2019 through March 2020

	Jul '19 - Mar 20	Budget	\$ Over Budget % of Budget	2
[™] Income	_			
4000 · Federal Grant Revenue	≥ 23,030.77 ◀			
Total Income	23,030.77			
Gross Profit	23,030.77			
Expense				
6000 · Salaries	25,775.03			
6010 · Payroll Taxes-SS	1,508.68			
6012 · Payroll Taxes-Med	352.83			
6020 · Health Insurance	2,976.98			
CO20 W	00.50			